INSTALLATION INSTRUCTIONS

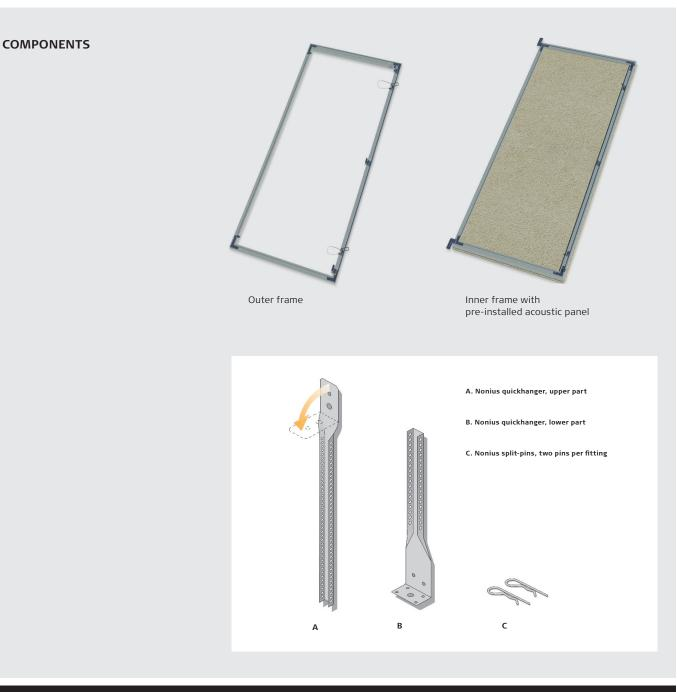


Troldtekt $^{\mbox{\tiny \ensuremath{\$}}}$ access panel 600x1200 mm Installed in C60 profile system

These instructions apply to installation of the Troldtekt[®] access panel 600x1200 mm in a C60 profile system.

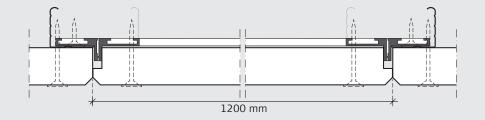
INSPECTION ON RECEIPT

Check that the following components are complete and undamaged on receipt. Please inform the supplier immediately of any visible defects or non-conformities as we are unable to accept claims regarding visible defects or non-conformities once the access panel has been fitted. Please also refer to the instructions regarding storage and acclimatisation as well as care and maintenance of Troldtekt acoustic panels – download at www.troldtekt.com





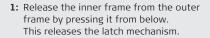
INSTALLATION DIAGRAM



hook.


SEPARATING THE ACCESS PANEL PRIOR TO INSTALLATION







2: Once the frame is open, release the snap

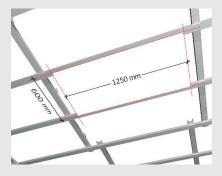


3: The frames can now be separated.

INSTALLATION OF 600X600 MM ACCESS PANEL

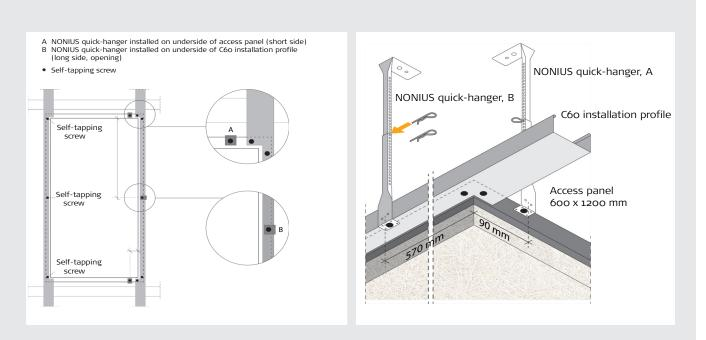


A: Make cuts as shown to enable installation in the two C60 profiles which will carry the access panel.



B: Profile system prepared for installation of the 1200 mm access panel.





- **C:** Hold the outer frame in position and secure it to the profiles with seven self-drilling screws. Then replace the access panel inside the outer frame.
- **D:** The nonius quick-hangers are installed here.



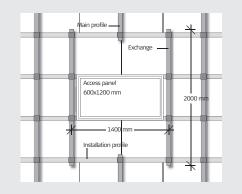
E: To open the access panel, press the Troldtekt acoustic panel lightly under the push release locks.



F: Release the snap hook to open the access panel completely.



LOAD BEARING REPLACEMENT



Load bearing replacement with 1 main profile interrupted

 Main profile

 Exchange

 Exchange

 Access panel

 600x1200 mm

 2000 mm

 Installation profile

Load bearing replacement with 2 main profiles interrupted

ACCESSORIES INCLUDED

| Product name | Nonius quick-hanger, upper part | Nonius quick-hanger, lower part | Nonius split-pin |
|---------------------------|---------------------------------|---------------------------------|------------------|
| Length (mm) | 790 | - | - |
| Quantity per access panel | 3 pcs. | 3 pcs. | 6 pcs. |

Troldtekt A/S Sletvej 2A DK - 8310 Tranbjerg J Tlf +45 8747 8100 Fax +45 8747 8111 info@troldtekt.com www.troldtekt.com