ENVIRONMENTAL PRODUCT DECLARATION

as per ISO 14025 and EN 15804+A1

Owner of the Declaration Troldtekt A/S

Programme holder Institut Bauen und Umwelt e.V. (IBU)

Publisher Institut Bauen und Umwelt e.V. (IBU)


Declaration number EPD-TRO-20210106-ICA1-EN

Issue date 27/04/2021 Valid to 26/04/2026

Acoustic panels - unpainted Troldtekt A2 Natural Grey



www.ibu-epd.com | https://epd-online.com





1. General Information

Troldtekt A/S A2 Natural Grey, unpainted Programme holder Owner of the declaration IBU - Institut Bauen und Umwelt e.V. Troldtekt A/S Panoramastr. 1 Sletvej 2 A 8310 Tranbjerg 10178 Berlin Germany Denmark **Declaration number** Declared product / declared unit EPD-TRO-20210106-ICA1-EN Acoustic panel "A2 Natural Grey" - 1 m², 25 mm thickness - unpainted This declaration is based on the product Scope: category rules: This declaration represents the production, supply, Wood cement - Mineral-bonded wooden composites, mounting, use, dismantling and disposal of 1 m² (25 mm thickness) of grey cement-bonded wood wool acoustic panel "A2 Natural Grey", produced by (PCR checked and approved by the SVR) Troldtekt A/S, with a reference service life of 50 years. The production facility is located in Jutland, Denmark. Issue date Three scenarios represent its use in indoor conditions 27/04/2021 in Denmark, Sweden and Germany. Valid to The owner of the declaration shall be liable for the 26/04/2026 underlying information and evidence; the IBU shall not be liable with respect to manufacturer information, life cycle assessment data and evidences. The EPD was created according to the specifications of EN 15804+A1. In the following, the standard will be simplified as EN 15804. Verification Ham Peter The standard EN 15804 serves as the core PCR Independent verification of the declaration and data according to ISO 14025:2010 Dipl. Ing. Hans Peters internally externally (chairman of Institut Bauen und Umwelt e.V.) Vane Anderson Ms Jane Anderson Dr. Alexander Röder

2. Product

2.1 Product description/Product definition

(Managing Director Institut Bauen und Umwelt e.V.))

Troldtekt A2 Natural Grey acoustic panels are some of the leading and preferred solutions for creating a good indoor sound environment. They are sold in various thicknesses (20-35 mm) and dimensions (width: 600 mm, lengths: 600/1200/2400 mm or width: 625 mm, lengths: 625/1250/2500 mm). The panels can be unpainted or painted in a wide variety of colors.

For the placing on the market of the product in the European Union/European Free Trade Association (EU/EFTA) (with the exception of Switzerland) Regulation (EU) No. 305/2011 (CPR) applies. The product needs a declaration of performance taking into consideration *EN 13964:2014, Suspended ceilings. Requirements and test methods,* and the CE-marking.

For the application and use, the respective national provisions apply.

2.2 Application

(Independent verifier

The panels are installed on the ceilings and walls in offices, businesses, schools, institutions, cultural sites, sports centers, swimming pools and private homes.

2.3 Technical Data

The table below indicates the technical specifications of the panels in accordance with *EN 13168*, the standard for cement-bonded wood wool and double-layer panels with cement-bonded wood wool, and *EN 13964*, the standard for suspended ceilings.



Technical specifications of the product covered in this EPD

Name	Value	Unit
Gross density	520	kg/m³
Grammage	13,00	kg/m²
Thermal conductivity acc. to DIN 52612	76	W/(mK)
Water vapour diffusion resistance factor acc. to DIN 4108-4	-	-
Sound absorption coefficient (only with reference to the corresponding component design)	-	%
Light reflection (measured by DELTA Light and Optics	26,3 - 70,8	%
Reaction to fire	A2/s1/d0	

Performance data of the product in accordance with the declaration of performance with respect to its essential characteristics according to *EN* 13168:2012+A1:2015, Thermal insulation products for buildings. Factory made wood wool (WW) products. Specification and *EN* 13964:2014, Suspended ceilings. Requirements and test methods.

2.4 Delivery status

The panel is usually distributed in length of 600, 1200 or 2400 mm by 600 mm width or in length of 625, 1250 or 2500 mm by 625 mm width. It comes in three thicknesses: 20, 25 and 35 mm. Additionally, several density ranges are available: Coarse, Fine, Ultra-Fine and Extreme-Fine causing different densities (388-428 kg/m³). The panels are normally delivered in packs of 80 units on pallets.

2.5 Base materials/Ancillary materials

The composition of the finished product is a mix of limestone (19,3%), wood wool (23,5%), Portland cement (54,4%), water (0,6%), as well as water glass (1,0%) and accelerator (1,3%). The composition is at dry basis at the factory gate, as most of the water has evaporated during drying, but water remains bound to the wood fibre and cement paste (hydrated cement).

2.6 Manufacture

Norway spruce logs from local forests (with a moisture content of about 65-70%) are received and the bark is removed. The wood is stored for approximately six months until the moisture content in the wood drops to 29%. The wood is then shredded to produce wool. The wood wool is mixed together with Portland cement, water, and additives. The mixture is cast and cured using a heat press and dried with a biomass-fired oven. The cast panel is milled to remove any material in excess and cut edges. After approximately 4 weeks of curing, the panel can be painted before being stored on a pallet and packaged to be transported to central distribution warehouses.

2.7 Environment and health during manufacturing

Troldtekt is following its working environment closely. Both the physical working environment and sickness absence are closely monitored. It is an ongoing process involving both leaders and factory workers.

2.8 Product processing/Installation

Installation instructions are available here: https://www.troldtekt.com/Installation

2.9 Packaging

The product is packaged with plastic film and cardboard. The packaging material can be easily sorted and treated in dedicated waste recycling channels. The packaged product is delivered on a returnable wood pallet.

2.10 Condition of use

Conditions of use are detailed

here: https://www.troldtekt.com/Installation/Use_and_maintenance

2.11 Environment and health during use

Environmental and ecotoxicity risks from exposure to Troldtekt panel products during use have been assessed and found eligible to the following certification schemes:

- Finnish M1 classification
- Danish Indoor Climate

These certificates can be accessed here: https://www.troldtekt.com/Webtools/Downloads/Certificates-and-tests

2.12 Reference service life

The technical service life of the panel is superior to 50 years. This EPD refers to the service lifetime indicated by the *BBSR* table for the material 353.311 of type "Holzbekleidungen: Holz, Holzwerkstoff und Mehrschichtleichtbauplatten".

Because the panel is used in a building, in this EPD its reference service life is limited by the expected service life of the building, which is commonly accepted as 50 years, at least as LCA timeframe.

There is no influence of the ageing of the material on its technical performances.

2.13 Extraordinary effects

Fire

Information on the fire performance according to *EN* 13168.

Fire protection

Name	Value
Building material class	A2
Burning droplets	d0
Smoke gas development	s1

Water

No information on the product performance under the unforseeable influence of water is available.

Mechanical destruction

No information on the product performance under unforseeable mechanical destruction is available.

2.14 Re-use phase

Currently, Troldtekt panels undergo thermal treatment with energy recovery. Composting is also possible.

Additional information on recycling options: https://www.troldtekt.com/~/media/Files/Info% 20sheets/English/Troldtekt_Recycling%20instructions %20pdf.pdf



2.15 Disposal

The product may be composted, thermally treated with energy recovery, or landfilled.

European Waste Code: 10 13 11 (wastes from cement-based composite materials)

Painted panels must be incinerated at end-of-life.

Additional information on disposal options: https://www.troldtekt.com/environment-and-csr/product-life-cycle/recycling/

2.16 Further information

For additional information on technical specifications, you may consult the Declaration Of Performance: https://www.troldtekt.com/Webtools/Downloads/DoPs

3. LCA: Calculation rules

3.1 Declared Unit

The functional unit is 1 $\rm m^2$ of acoustic panel, in 25 mm thickness, corresponding to 13,00 kg of material with unpainted finish, mounted on ceiling, with a reference service life of 50 years.

Declared unit

20014104 41111		
Name	Value	Unit
Declared unit	1	m ²
Gross density	520	kg/m³
Grammage	13	kg/m ²
conversion factor [Mass/Declared Unit]	13	-
Layer thickness	0.025	m

Environmental impacts for a similar functional unit with a larger thickness can be approximated using the following formula:

Impact x (New thickness [m] / 0,025 [m])

3.2 System boundary

Cradle to grave

3.3 Estimates and assumptions

Assumptions are described occasionally throughout the section "LCA: Calculation rules".

3.4 Cut-off criteria

The cut-off criterion is applied according to *EN* 15804 Section 6.3.5 and *PCR part A* Section 5.6. All inputs and outputs for which data are available are included in the LCA model. Data gaps are filled with conservative assumptions from average data (when available) or with generic data and are documented accordingly.

The following product flows have been omitted according to the 1% cut-off rule:

- Wooden pallet to transport the product
- Capital infrastructure (factory)
- Allocation of burden from wood logging to residual wood fractions

3.5 Background data

Two types of data source are used as secondary data:

- Product-specific EPDs for the manufacture and supply of Portland cement and waterbased paint
- Database ecoinvent v.3.6 cut-off

The statistical representativeness of the product system is very good. The input and output data samples used to build inventories are based on the entirety of the annual production of panels in 2020 and is verified by a third party. Such representativeness is also valid for the production of Portland cement, whose EPDs, however, were published in 2021 (white) and 2017 (grey).

Temporal, geographical and technological representativeness

All data strictly related to the cement production is technologically, temporally, and geographically representative. The cement production data is less than 5 years old. However, since the improvement in grey cement production processes in the meantime have not been accounted for, the LCA results for the Troldtekt panels based on grey cement can be said to be conservative. The data used to model the foreground inventory of acoustic panels dates from the production year of 2020. As for secondary data, some most of the ecoinvent datasets are less than 3 years old.

3.7 Period under review

The primary data concerned with the manufacture (A1-A3) relates to the production year 2020 and the data are based on the volumes produced on an annual basis.

3.8 Allocation

Allocation of production data to the multiple produced types of panels (with the same functional unit) is performed based on the rules provided in *EN 15804*. Sub-processes associated to painting have specially been allocated to the painted panels. Data such as waste generation and packaging have been allocated to the entire production volume of panels in Troldtekt. The only case of co-produced outputs is associated to wood logging. However, the environmental load is evenly distributed over all its co-products, such as logs, energy wood, and bark.

3.9 Comparability

Basically, a comparison or an evaluation of EPD data is only possible if all the data sets to be compared were created according to *EN 15804* and the building context, respectively the product-specific characteristics of performance, are taken into account.

The used background database is ecoinvent v.3.6 cut-off

3.6 Data quality

Statistical representativeness



4. LCA: Scenarios and additional technical information

Manufacture (A1-A3)

Data

Primary data is third-party verified and based on the production year 2020, within the facilities of Troldtekt A/S in Jutland (Denmark).

End-of-waste state and use of by-products

For all processes supplying a residual material/waste that originates the end-of-life phase of a product to the product system to be used as input, the polluter-pay principle "100:0" is used. Some wooden by-products generated during manufacture in Troldtekt end up as soil improvers externally (reaching end-of-waste state), and thus their biogenic carbon leaves Troldtekt's system boundary.

Wind-certified electricity

All the electricity used to produce the panels in the Module A3 originates from Danish wind power, for which a certificate ensures the origin. It originates from a 1-3 MW offshore wind turbine, with transformation, transmission and distribution losses and is modelled correspondingly.

Carbon balance

Biogenic: Absorption of biogenic CO_2 by the purchased wood has been considered in A1. Some of it is released again during production in A3, some ends up sequestered in soil, while the majority of the remaining biogenic CO_2 , 6,16 kg, is retained in the finished product and emitted during end-of-life incineration in C4.

Fossil: Absorption of some fossil CO_2 , originating from the calcination of limestone during cement production, happens when the cement is mixed with water in A3. A majority is absorbed during the use phase B1, and all the absorbed fossil CO_2 is finally emitted during end-of-life incineration in C4.

Distribution to site (A4) and mounting (A5)

To consider the main geographical variants of the life cycle of Troldtekt A2 Natural Grey panels, three scenarios are developed, where the product is supplied, mounted, used and discarded in Aarhus (Denmark), Hamburg (Germany) and Malmö (Sweden). An additional 50 km from the local warehouse to construction site is assumed.

Transport to the building site (A4)

Transport to the building site (A4)										
Name	Value	Unit								
Litres of fuel	26,8	l/100km								
Transport distance to Denmark	160	km								
Transport distance to Germany	370	km								
Transport distance to Sweden	394	km								
Transport distance from warehouse to local construction sites in Denmark/Germany/Sweden	50	km								
Capacity utilisation (including empty runs)	85	%								
Gross density of products transported	520	kg/m³								
Capacity utilisation volume factor	1	-								

Installation into the building (A5)

Name	Value	Unit
Electricity consumption	0,060	kWh
Material loss (plastic film)	0,007	kg
Material loss (cardborad)	0,032	kg

Use phase (B1)

Prior to distribution and during the use phase (B1), the carbonation of the cement contained in the panel, during use, is accounted for. Based on laboratory measurement, the panel will absorb up to 140 grams of carbon dioxide per kilogram of cement. Normalized to the reference flow, this corresponds to an uptake of approximately 0,9 kilograms of carbon dioxide by the end of the service lifetime, including the uptake in A3.

Information about reference service life is detailed in 2.12.

Reference service life

Name	Value	Unit
Reference service life (according to ISO 15686-1, -2, -7 and -8)	50	а
Life Span (according to BBSR)	50	а
Life Span according to the manufacturer	75	а

End of life (C1-C4)

Name	Value	Unit
Electricity use (for un-mounting)	0,060	kWh
Transport (to material sorting facility)	50	km
Collected as mixed construction waste	13,00	kg
Energy recovery	3,02	kg
Energy recovery efficiency	10	%
Energy recovered	6,15	MJ

The panel is un-mounted at the end of its reference service life and driven to the regional waste incineration plant. Energy is recovered from the wood part of the panel at 10% efficiency.

Reuse, recovery and/or recycling potentials (D), relevant scenario information

Name	Value	Unit
Electricity	1,46	MJ
Heat	4,69	MJ

The energy substituted from incineration of the panel's wood component in C4 is considered being a split of the Danish electricity grid mix (for electricity) and natural gas (for heat).

Details on possible disposal routes

Aalborg Portland cement factory utilizes dust and offcuts from the Troldtekt factory as a raw material in new cement, i.e. in the technical circle. During incineration in the cement kiln, the wood content in the cement bonded wood wool panels replaces fossil fuels, while the cement ends up as a raw material in new cement, replacing virgin raw materials and heavy fossil fuels, thereby avoiding a significant amount of CO₂ emissions. This scheme of wood wool waste as a raw material can be scaled for construction site and



demolition waste. It will be gradually rolled out to all of Denmark in the period 2021-2023. Once Denmark has documented economic and environmental benefits to be gained by including wood wool waste in the production of new cement rather than going to waste incineration or landfill, dialogue with municipalities and local cement producers in the primary markets of Troldtekt is initiated to facilitate similar schemes regionally or nationally.



5. LCA: Results

Note: Global Warming Potential (GWP) indicator includes CO₂ of both biogenic and fossil origin. Also, GWP results for Troldtekt A2 Natural Grey (unpainted) for other delivery scenarios in respectively Germany and Sweden, are 2,57E-1 kg CO₂ and 2,72E-1 kg CO₂.

DESCRIPTION OF THE SYSTEM BOUNDARY (X = INCLUDED IN LCA; MND = MODULE NOT DECLARED;

L	INR = MODULE NOT RELEVANT)																
PRODUCT STAGE CONSTRUCT ON PROCESS STAGE				OCESS			Us	SE STAC	ЭE			EN	D OF LI	FE STAC		BENEFITS AND LOADS BEYOND THE SYSTEM BOUNDARIES	
	Raw material supply	Transport	Manufacturing	Transport from the gate to the site	Assembly	Use	Maintenance	Repair	Replacement	Refurbishment	Operational energy use	Operational water use	De-construction demolition	Transport	Waste processing	Disposal	Reuse- Recovery- Recycling- potential
	A1	A2	А3	A4	A5	B1	B2	В3	B4	B5	В6	B7	C1	C2	C3	C4	D
	Х	Х	Х	Х	Х	Х	MND	MNR	MNR	MNR	MND	MND	Х	Х	MND	Х	X

RESULTS OF THE LCA - ENVIRONMENTAL IMPACT according to EN 15804+A1: 1 m2 A2 Natural Grey, 25 mm, unpainted, delivered and used in Denmark

Parameter	Unit	A1-A3	A4	A5	B1	C1	C2	C4	D
GWP	[kg CO ₂ -Eq.]	1.91E+0	1.29E-1	8.76E-2	-7.67E-1	6.50E-4	1.05E-1	7.17E+0	-8.04E-1
ODP	[kg CFC11-Eq.]	2.72E-7	2.35E-8	1.64E-9	0.00E+0	2.81E-10	1.92E-8	5.40E-9	-4.44E-8
AP	[kg SO ₂ -Eq.]	1.61E-2	2.60E-4	5.90E-5	0.00E+0	1.59E-6	2.13E-4	4.46E-4	-1.67E-3
EP	[kg (PO ₄) ³ -Eq.]	6.27E-3	5.35E-5	1.03E-4	0.00E+0	8.86E-7	4.37E-5	1.94E-4	-1.24E-3
POCP	[kg ethene-Eq.]	7.75E-4	1.71E-5	2.58E-6	0.00E+0	8.88E-8	1.40E-5	3.49E-5	-9.59E-5
ADPE	[kg Sb-Eq.]	4.08E-5	3.51E-6	2.09E-7	0.00E+0	1.82E-8	2.87E-6	5.89E-7	-2.16E-6
ADPF	[MJ]	5.03E+1	1.93E+0	2.93E-1	0.00E+0	4.76E-3	1.58E+0	4.30E-1	-1.30E+1

GWP = Global warming potential; ODP = Depletion potential of the stratospheric ozone layer; AP = Acidification potential of land and water; EP = Caption Eutrophication potential; POCP = Formation potential of tropospheric ozone photochemical oxidants; ADPE = Abiotic depletion potential for non-fossil resources; ADPF = Abiotic depletion potential for fossil resources

RESULTS OF THE LCA - INDICATORS TO DESCRIBE RESOURCE USE according to EN 15804+A1: 1 m2 A2 Natural Grey, 25 mm, unpainted, delivered and used in Denmark

Parameter	Unit	A1-A3	A4	A5	B1	C1	C2	C4	D
PERE	[MJ]	5.99E+1	2.76E-2	1.60E-1	0.00E+0	3.91E-2	2.26E-2	7.12E+0	-5.26E+0
PERM	[MJ]	6.21E+1	0.00E+0						
PERT	[MJ]	1.22E+2	2.76E-2	1.60E-1	0.00E+0	3.91E-2	2.26E-2	7.12E+0	-5.26E+0
PENRE	[MJ]	5.19E+1	1.97E+0	4.58E-1	0.00E+0	4.31E-2	1.61E+0	5.63E-1	-1.42E+1
PENRM	[MJ]	0.00E+0							
PENRT	[MJ]	5.19E+1	1.97E+0	4.58E-1	0.00E+0	4.31E-2	1.61E+0	5.63E-1	-1.42E+1
SM	[kg]	2.26E+0	0.00E+0	3.10E-2	0.00E+0	0.00E+0	0.00E+0	0.00E+0	0.00E+0
RSF	[MJ]	5.13E+0	0.00E+0						
NRSF	[MJ]	5.73E+0	0.00E+0						
FW	[m³]	3.50E-2	3.35E-4	1.30E-4	0.00E+0	1.19E-5	2.73E-4	2.37E-4	-1.54E-3

PERE = Use of renewable primary energy excluding renewable primary energy resources used as raw materials; PERM = Use of renewable primary energy resources; penke = Use of non-renewable primary energy resources; penke = Use of non-renewable primary energy resources; penke = Use of non-renewable primary energy resources used as raw materials; penker = Use of non-renewable primary energy resources; secondary energy resources used as raw materials; penker = Use of non-renewable primary energy resources; secondary energy resources; penker = Use of non-renewable primary energy resources; secondary energy energy resources; secondary energy energy resources; secondary energy energy energy energy energy resources; secondary energy ener

RESULTS OF THE LCA – WASTE CATEGORIES AND OUTPUT FLOWS according to EN 15804+A1: 1 m2 A2 Natural Grey, 25 mm, unpainted, delivered and used in Denmark

Parameter	Unit	A1-A3	A4	A5	B1	C1	C2	C4	D
HWD	[kg]	5.91E-2	1.99E-3	1.51E-3	0.00E+0	5.40E-5	0.00E+0	1.25E-3	-4.91E-2
NHWD	[kg]	1.91E+0	1.37E-1	1.15E-1	0.00E+0	1.12E-3	0.00E+0	5.23E-2	-1.67E+0
RWD	[kg]	9.00E-5	1.34E-5	2.54E-6	0.00E+0	5.78E-7	0.00E+0	4.20E-6	-2.04E-5
CRU	[kg]	0.00E+0							
MFR	[kg]	1.05E-2	0.00E+0						
MER	[kg]	4.86E-3	0.00E+0						
EEE	[MJ]	0.00E+0	0.00E+0	0.00E+0	0.00E+0	0.00E+0	0.00E+0	1.46E+0	0.00E+0
EET	[MJ]	0.00E+0	0.00E+0	0.00E+0	0.00E+0	0.00E+0	0.00E+0	4.69E+0	0.00E+0

HWD = Hazardous waste disposed; NHWD = Non-hazardous waste disposed; RWD = Radioactive waste disposed; CRU = Components

Caption for re-use; MFR = Materials for recycling; MER = Materials for energy recovery; EEE = Exported electrical energy; EEE = Exported

thermal energy



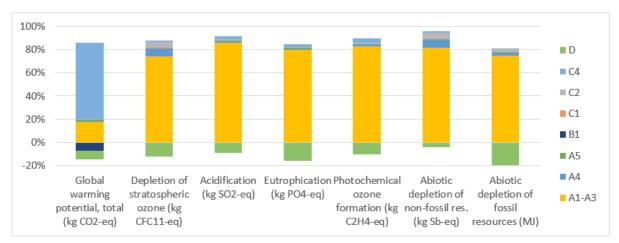
6. LCA: Interpretation

The estimated impact results are only relative statements which do not indicate the end points of the impact categories, exceeding threshold values, safety margins or risks.

Two charts are presented: (1) with the standard lifecycle impact categories displaying the share of impacts across all lifecycle stages, and (2) displaying the total carbon balance of the Troldekt product's lifecycle system.

Impacts from the A1-A3 modules are dominant in the life cycle of the Troldtekt A2 Natural Grey panel products. This is primarily caused by the acquisition

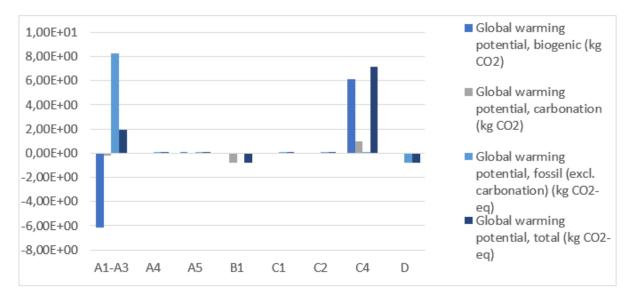
and use of cement and wood in the foreground processes. Global Warming Potential net emissions share is much larger in C4 than in A1-A3 (see why in chart (2)), while other impact categories in module D in general are avoided in the waste system owing to the incineration of end-of-life panels and substitution of natural gas and Danish electricity mix. C4 also slightly follows emissions of compounds associated to other impact categories. A relatively inefficient transportation of end-of-life panels to waste incineration causes emissions in especially Abiotic depletion of non-fossil resources, Depletion of stratospheric ozone, and Photochemical ozone formation.



The embodied emissions associated to the raw materials (primarily cement) are the main cause of impacts, especially in terms of net Global Warming Potential, with 7,2 kg $CO_{2\text{-eq}}$ for cement followed by minor impacts from additives. In general, direct emissions from the Troldtekt production site are relatively small. Abiotic depletion of fossil resources appears from the burden of producing cement using fossil raw material such as limestone and to a large extent fossil fuels. In terms of carbon balance, biogenic CO_2 in A1-A3 offsets nearly all the fossil CO_2 emissions in A1-A3. All biogenic CO_2 sequestered in

A1-A3 and some fossil $\rm CO_2$ taken up in A1-A3 and B1 is re-emitted in C4. $\rm CO_{2\text{-eq}}$ emissions ocuring in the remaining modules are negligible.

The amount of wood stored in the product refers to a negative contribution to Global Warming Potential, reducing the share of Global Warming Potential in A1-A3. This is due to the sequestration of biogenic carbon of wood during tree growth. The sequestered carbon does not contribute to global warming as long as it is stored in the biomass.





Summarv

Within the cradle to grave, the following aspects have been identified as major contributors, mainly in the categories Global Warming Potential and Abiotic depletion of fossil resources:

- Emissions from the clinker production from material
- Emissions from the clinker production from fuel
- Substituted emissions from end of life incineration

The clinker (cement) production is the most critical process of the Troldtekt product system, but inaccuracies around the amount used will not invalidate the present conclusions.

Notably, by introducing more up-to-date LCA datasets for the grey cement applied, or introducing cements with less carbon footprint into production could lead to significant reductions of especially the Global Warming Potential indicator.

7. Requisite evidence

7.1 Testing of substances used

A detailed assessment of substances used was conducted by a DAkkS-accredited laboratory, based on a sample (prepared according to *EN 15443*), available in the Test Report 2018P216294, using inductively coupled plasma mass spectrometry (*EN 16171*) and X-ray fluorescence (*EN 15309*), for the following:

- Heavy metals (cadmium, mercury, etc.)
- and other elements

7.2 Leaching

No leaching measurement was conducted according to *EN 717-1*.

7.3 VOC emissions

Testing for VOC emissions has been conducted in accordance with *EN ISO 16000-6*. Analysis of the air sampled on Tenax was performed at the Danish Technological Institute under DANAK accreditation 392. Report no. MAIC-2019-1418. Reporting of measured concentrations in toluene equivalents according to *EN 16516*. This test is basis for the Finish M1 Material certificate as well as the Danish Indoor Climate labeling certificate.

AgBB overview of results (28 days [µg/m³])

Name	Value	Unit	
TVOC (C6 - C16)	12	μg/m³	
Sum SVOC (C16 - C22)	0 - 5	μg/m³	
VOC without NIK	0 - 5	μg/m³	
Carcinogenic Substances	1	μg/m³	

8. References

Standards

AgBB

AgBB, Ausschuss zur gesundheitlichen Bewertung von Bauprodukten (Committee for Health-related Evaluation of Building Products)

BBSR

BBSR, Bundesinstitut für Bau-, Stadt- und Raumforschung (Federal Institute for Research on Building, Urban Affairs and Spatial Development). BBSR table:

https://www.nachhaltigesbauen.de/fileadmin/pdf/baust off_gebauededaten/BNB_Nutzungsdauern_von_Bautei len 2017-02-24.pdf

DIN 4108-4

DIN 4108-4:2017-03, Thermal insulation and energy economy in buildings - Part 4: Hygrothermal design values

DIN 52612-2

DIN 52612-2, Testing of thermal insulating materials; determination of thermal conductivity by means of the guarded hot plate apparatus; conversion of the measured values for building applications. 1 June 1984

DIN EN ISO 14025

DIN EN ISO 14025:2011, Environmental labels and declarations – Type III environmental

declarations – Principles and procedures, German and English versions EN ISO 14025:2011

EN 13168

EN 13168:2012+A1:2015, Thermal insulation products for buildings. Factory made wood wool (WW) products. Specification

EN 13964

EN 13964:2014, Suspended ceilings. Requirements and test methods

EN 15309

EN 15309:2007, Characterization of waste and soil. Determination of elemental composition by X-ray fluorescence

EN 15443

EN 15443:2011, Solid recovered fuels. Methods for the preparation of the laboratory sample

EN 15804

EN 15804:2012, EN 15804:2012+A1 2013, Sustainability of construction works – Environmental Product Declarations – Core rules for the product category of construction products.

EN 16171

EN 16171:2016, Sludge, treated biowaste and soil. Determination of elements using inductively coupled plasma mass spectrometry (ICP-MS)



EN 16449

EN 16449:2014, EN 16449:2014, Wood and woodbased products - Calculation of the biogenic carbon content of wood and conversion to carbon dioxide

EN 16516

EN 16516:2017+A1:2020, Construction products: Assessment of release of dangerous substances. Determination of emissions into indoor air

EN 717-1

EN 717-1:2004, Wood-based Panels – Determination of Formaldehyde Release – Formaldehyde emission by the chamber method

ISO 16000-6

ISO 16000-6:2011, Indoor air - Part 6: Determination of volatile organic compounds in indoor and test chamber air by active sampling on Tenax TA sorbent, thermal desorption and gas chromatography using MS or MS-FID

Product Category Rule A

Product Category Rule A, IBU, 2019, Part A, Calculation Rules for the Life Cycle Assessment and Requirements on the Project Report. v.1.8. IBU, 2019.

Product Category Rule B

Product Category Rule B, IBU, 2019, Part B, Requirements on the EPD for Wood cement - Mineral-bonded wooden composites. v.1.7. IBU, 2019.

Further References

General Programme Instructions, IBU 2016

General Programme Instructions for the Preparation of EPDs at the Institut Bauen und Umwelt e.V. Version 1., Berlin: Institut Bauen und Umwelt e.V., 2016.

Software/database

OneClick LCA software, Pre-verified EPD tool, Bionova: https://www.oneclicklca.com/

Database: Ecoinvent v.3.6. cut-off (2019)



Publisher

Institut Bauen und Umwelt e.V. Panoramastr. 1

10178 Berlin Germany

+49 (0)30 3087748- 0 Tel Fax +49 (0)30 3087748- 29 info@ibu-epd.com Mail Web www.ibu-epd.com



Programme holder

Institut Bauen und Umwelt e.V. Panoramastr 1 10178 Berlin Germany

Fax Mail Web

Tel

+49 (0)30 - 3087748- 0 +49 (0)30 - 3087748 - 29 info@ibu-epd.com www.ibu-epd.com



Author of the Life Cycle

Assessment Aalborg Portland Rørdalsvej 44 92200 Aalborg Ø Denmark

Tel 98777223 80815733

Fax Mail

stefan.e.danielsson@cementirhol

ding.it

Web www.aalborgportland.dk



Owner of the Declaration

Troldtekt A/S Sletvej 2A 8310 Tranbjerg J Denmark

+45 8747 8100 Tel Fax +45 8747 8111 sales@troldtekt.dk Mail

Web https://www.troldtekt.com